

"The currency union and financial integration"

Klaus Regling, Managing Director, ESM

Rome, 21 November 2016



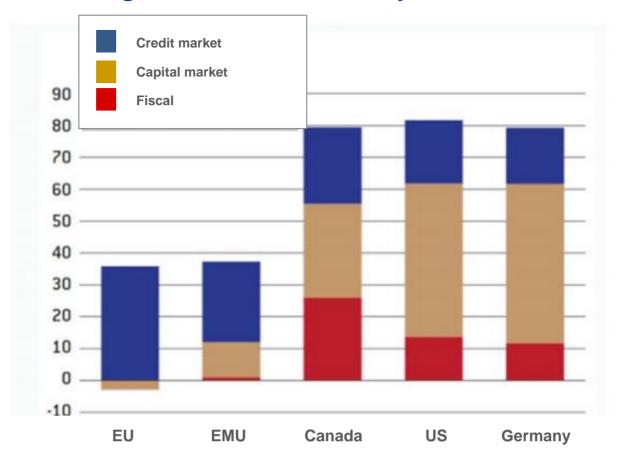
Firewalls against the crisis: ESM and EFSF

- Maximum lending capacity of €700 bn
 - Total disbursed to five countries so far: €262 bn
 - Ireland, Portugal, Spain, Cyprus, Greece
- Four success stories:
 - Ireland, Portugal, Spain and Cyprus have exited programmes
 - Greece is a special case
 - It entered a new programme of up to €86 bn last year
- Benefits:
 - Promote reforms
 - Help to return to debt sustainability



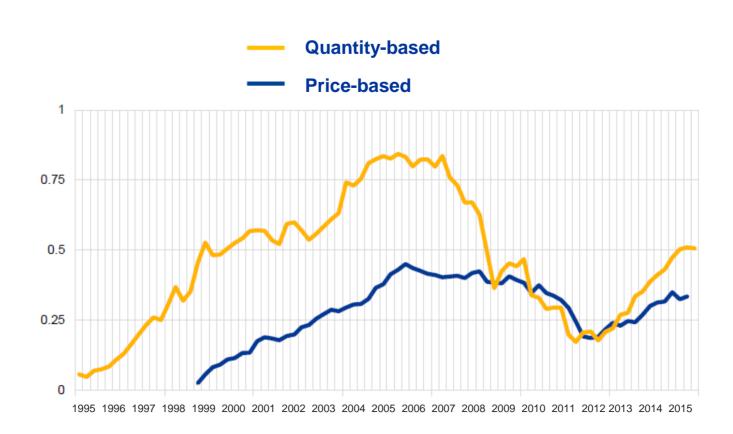
Insurance against income shocks in EMU remains low

Percentage of shock smoothed by different channels





ECB indicators of financial integration in euro area

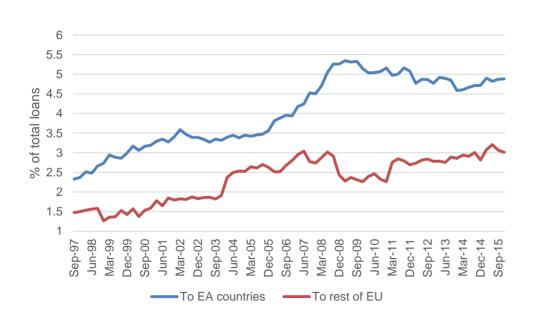


Note: The price-based indicator aggregates ten measures covering the main market segments such as money, bonds, equities and banking. The input series relate to price dispersion in EA countries. The quantity-based indicator aggregates five measures, covering intra-EA cross border holdings expressed as a % of EA total holdings. Both indicators are bounded between zero (full fragmentation) and one (full integration). Increases in the indicators signal higher financial integration. Source: ECB

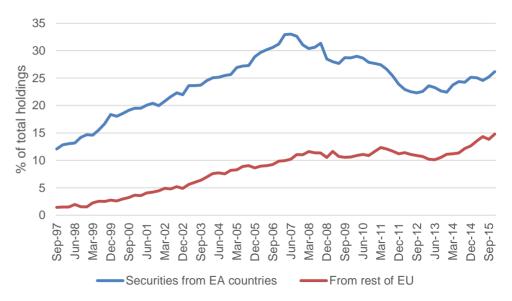


Cross-border activites of euro area banks are on the rise

Cross-border loans



Cross-border holdings of securities

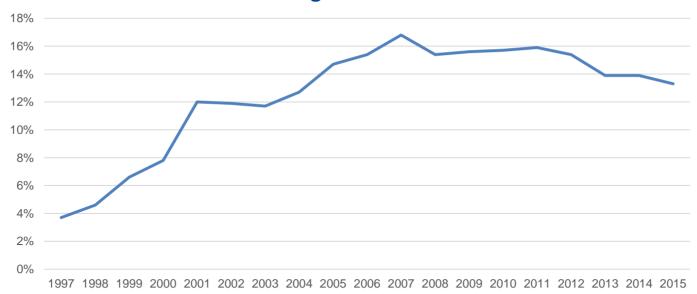


Source: ECB



Cross-border banking assets are still trending down

Share of EA cross-border bank assets in total EA banking sector assets



Source: ECB



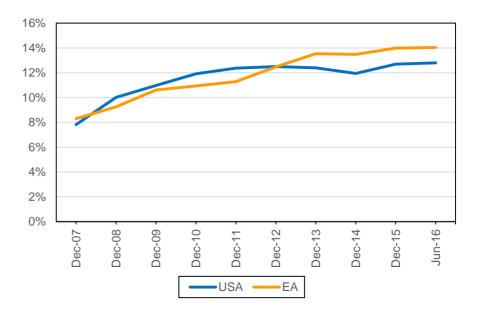
European banks are catching up with the US

Profitability is returning ...



Return on Equity. Source: Standard and Poor's (SNL Financial), banks' annual reports, ESM calculations

... and capital ratios have continued to increase...

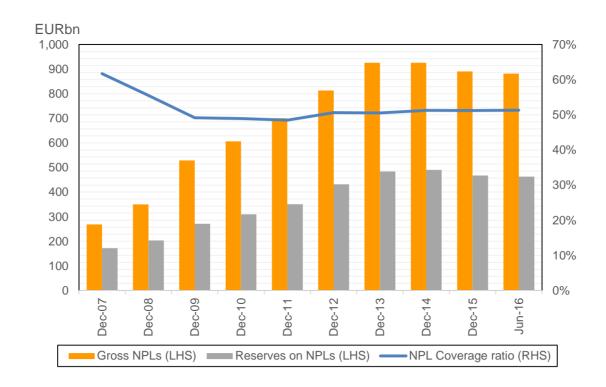


Tier 1 Ratio. Source: Standard & Poor's (SNL Financial), banks' annual reports, ESM calculations



Europe: Non-Performing Loans are stalling at a high level...

... but provisions cover more than half




Source: Standard & Poor's (SNL Financial), banks' annual

reports, ESM calculations



ECB indicators of financial integration in euro area



Note: The price-based indicator aggregates ten measures covering the main market segments such as money, bonds, equities and banking. The input series relate to price dispersion in EA countries. The quantity-based indicator aggregates five measures, covering intra-EA cross border holdings expressed as a % of EA total holdings. Both indicators are bounded between zero (full fragmentation) and one (full integration). Increases in the indicators signal higher financial integration. Source: ECB



Media enquiries

Wolfgang Proissl

Head of Communication / Chief Spokesperson

Phone: +352 260 962 230 Mobile: +352 621 239 454 w.proissl@esm.europa.eu

Luis Rego

Deputy Spokesperson

Phone: +352 260 962 235 Mobile: +352 621 136 935

<u>l.rego@esm.europa.eu</u>

Douwe Miedema

Financial Press Spokesperson

Phone: +352 260 962 236 Mobile: +352 621 562 764

d.miedema@esm.europa.eu

Website: esm.europa.eu

Twitter: @ESM_Press

YouTube:

https://www.youtube.com/user/esmvideochannel

I inkedIn.

https://www.linkedin.com/company/europeanstability-mechanism

